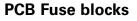
# Technical Data 2110

Effective February 2021 Supersedes August 2020

# HTC PCB Fuse accessories for 5 mm fuses



#### HTC-15M

- UL 4248 rating: 250 V, 20 A
- IEC 60217-6 rating: 250 V, 6.3 A, 1.6 W
- Self-certified voltage rating: 500 V, 20 A
- Tin plated brass terminals
- cURus: Guide IZLT2 & IZLT8, File # 14853
- · Cover available:
  - HTC-150M (Transparent) Flammability rating: UL94-V2
  - HTC-140M (Beige/Natural) Flammability rating: UL94-V0



#### HTC-78M

- UL 4248 rating: 250 V, 20 A
- IEC 60127-6 rating: 250 V, 6.3 A, 1.6 W
- Self-certified voltage rating: 500 V, 20 A ٠
- cURus: Guide IZLT2 & IZLT8, File # 14853
- · Cover available: • HTC-100M
  - Flammability rating: UL94-V0

#### HTC-60M

- UL 4248 rating: 250 V, 20 A
- IEC 60127-6 rating: 250 V, 6.3 A, 1.6 W
- · Tin plated bronze terminals

#### BK4-HTC-518M

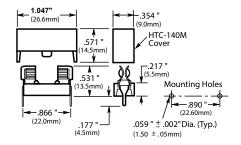
- 250 V, 15 A
- Bakelite, UL 94V-0, black
- Clip: copper alloy, nickel plated
- · Terminals: brass, nickel plated

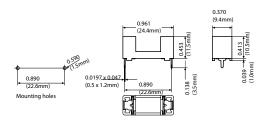
#### BK4-HTC-528M

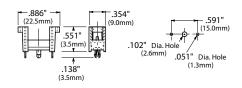
- 250 V, 15 A
- Bakelite, UL 94V-0, black
- · Clip: copper alloy, nickel plated
- · Terminals: brass, nickel plated

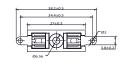


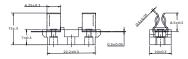
#### **Dimensions- inches (mm)**

















**RoHS** 









### **PCB Fuse clips**

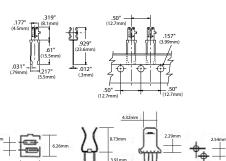
**Dimensions- inches (mm)** 



- · Tin plated bronze
- Tape and fan fold packed

HTC-210M

· Tin plated brass



**1.303"** (33.1mm)

1.303"

-(33.1mm)

1

Board

\* Maximum dimension with fuse is installed

ימרי

Printed Circuit Board

\* Maximum dimension with fuse is installed

.461 " (11.7mm)

Mounting Holes

-.394 " (10.0mm)

Mounting Holes

(1.30 ± .05mm)

.051 " ± .002" Dia. (Typ.)

.394 (10.0mm)

.051

(1.30 ± .05mm)

Dia. (Typ.)

## **PCB** Fuse holders



#### HTC-45M • 250 V, 10 A

- Bayonet cab, carrier
- Operating temperature range: -30 °C to + 85 •

2.5 W

- cURus: Guide
- HTC-50M • 250 V, 10 A, 2
  - Bayonet cap/carrier
  - Operating emperat rang • cURus: Guide IZL12 & IZL18 File # 14853



°C

#### **Common HTC specifications**

- Solerability: In accordance with IEC 68-2-20
- Molded materials: UL94 V-0

Powerina Business Worldwide

#### **Packaging codes**

Packaging code prefix	Description
Blank	10 pieces packed into a carton (HTC-15M and HTC-60M only))
BK-	100 pieces packed into a cardboard shelf package (HTC-15M and HTC-60M only)
BK1-	1000 pieces packed into a poly bag
BK4	4000 pieces packed into a carton (HTC-518M and HTC-528M only)
AP	1000 pieces per box in Ammo pack (HTC-200M only)

Life Support Policy: Eaton does not authorize the use of any of its products for use in life support devices or systems without the express written approval of an officer of the Company. Life support systems are devices which support or sustain life, and whose failure to perform, when properly used in accordance with instructions for use provided in the labeling, can be reasonably expected to result in significant injury to the user.

Eaton reserves the right, without notice, to change design or construction of any products and to discontinue or limit distribution of any products. Eaton also reserves the right to change or update, without notice, any technical information contained in this bulletin

Eaton Electronics Division 1000 Eaton Boulevard Cleveland, OH 44122 United States Eaton.com/electronics

© 2021 Eaton All Rights Reserved Printed in USA Publication No. 2110 February 2021

Eaton is a registered trademark.

All other trademarks are property of their respective owners.

Follow us on social media to get the latest product and support information

