NEW PRODUCT BULLETIN 632







HARSH ENVIRONMENT CONNECTIVITY SOLUTIONS

Durable nickel plated brass housing is sealed to IP68



Threaded locking mechanism for a secure and easy connection

Available with up to 9 contacts



Rear or front mounting options available on panel mounts



connector also available

FEATURES

- Easy, blind mating
- Compact, 1/2" connector size
- Waterproof to IP68
- Can withstand the temperature and pressure of autoclave sterilization
- 360 ° EMI Shielding
- Available with #20 contacts or #26 contacts
- Rear mount or front mount panels available
- Contacts can be soldered or crimped (shipped unassembled, assembly tools available)
- Factory molded cables available with straight or right angle cable end options

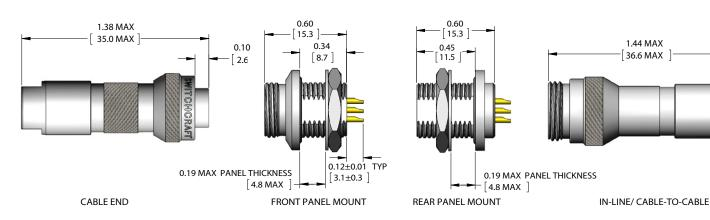
APPLICATIONS

Medical devices
Audio connections
Outdoor data acquisition devices
Test and Measurement
Agriculture electronics
Safety and Security
Harsh environments
General electronic applications

1 44 MAX

36.6 MAX

OVERALL DIMENSIONS



CONTACT LAYOUTS (REAR/WIRING SIDE) / RECOMMENDED PANEL CUTOUT





2 Position #20 Pin



3 Position

#20 Pin

3 Position

#20 Socket





4 Position

#20 Socket



5 Position #20 Socket



5 Position #20 Pin



6 Position #26 Socket



6 Position #26 Pin



7 Position #26 Socket



7 Position #26 Pin



8 Position #26 Socket



8 Position #26 Pin

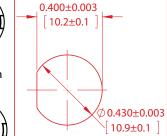


9 Position #26 Socket

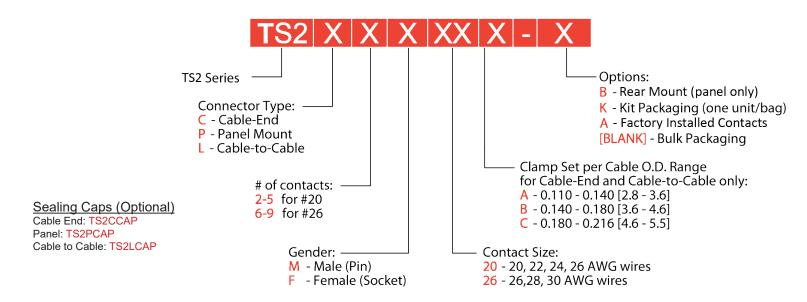


9 Position #26 Pin





ORDERING CODE



SPECIFICATIONS

MECHANICAL:

Mating / Locking Type: Threaded Coupling
Life: 5,000 cycles minimum

Operating Forces: 10 lb. [44.5 N] max. insertion/withdrawal

Vibration: Mil-Std 202G Method 201A
Panel Hex Nut Torque: 40 in-lb [4.5 Nm] maximum
Cable Securing System: Threaded on metal clamp

ELECTRICAL:

Voltage Rating: 125 V AC/DC for 2-5 contacts

30 V AC/DC for 6-9 contacts

Current Rating: 10A max for 2 position

2A max for 9 position

Refer to website for detailed information

Insulation Resistance: $1000 \text{ M}\Omega \text{ minimum}$

Contact Resistance: $10 \text{ m}\Omega$ typical

ENVIRONMENTAL:

Temperature Limits: $-40^{\circ}\text{C to } +135^{\circ}\text{C } (-40^{\circ}\text{F to } +275^{\circ}\text{F})$

Operating Temperature: Refer to website for detailed information

Moisture Resistance: Mil-Std 202G Method 106G
Insulation Resistance: Mil-Std 202G Method 302
Thermal Shock: Mil-Std 202G Method 107G
Salt Atmosphere: Mil-Std 202G Method 101E

Ingress Protection: IP66, IP67, IP68 per IEC60529, NEMA 250 6P

MATERIAL:

Outer Shell: Copper alloy, electroless nickel plated

Hardware: Copper alloy, nickel plated Interior Metal Components: Copper alloy, nickel plated

Electrical Insulator: LCP, natural

Seal O-rings: Thermoplastic eastomer

Contacts: Copper Alloy, gold plated, with stainless

steel locking clip